Building a strategic and profitable auto finance portfolio in India

-



191

Contents

	Foreword	1
1	The Indian auto finance market at a crossroads	2
2	Emergence of captives: new kids on the block	10
3	Auto finance: the way forward	15
	EY contacts	26



Foreword



The Indian auto finance market is one of the most matured in the world, with penetration levels of approximately 75% and the experience of multiple cycles. With significant innovation in areas of digital underwriting, collections, customer life cycle management being driven in the market by leading OEM captives, it has the potential to become a benchmark in auto financing.

Jens Diehlmann

EY Global Automotive Finance Leader



The Indian auto finance market has seen a significant transformation. Key value drivers for the business have increasingly changed to building a more holistic relationship with both car buyers and dealers, requiring car financiers to relook at their auto business strategy.

Fali J Hodiwalla Partner, Financial Advisory Services Ernst and Young LLP

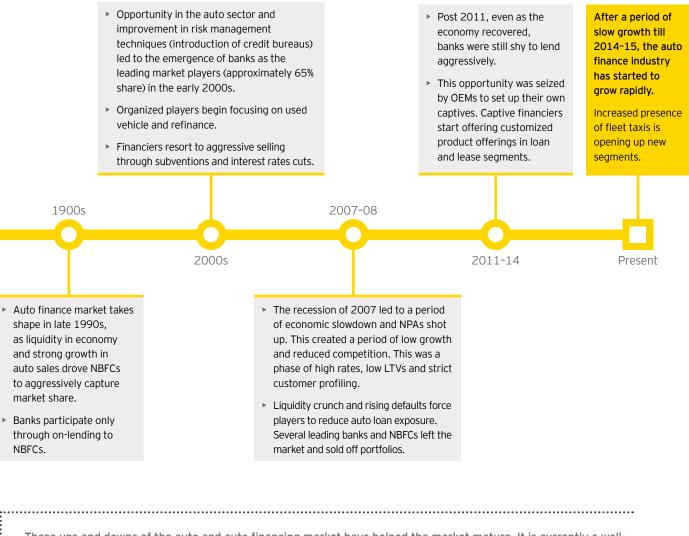


The Indian auto finance market at a crossroads

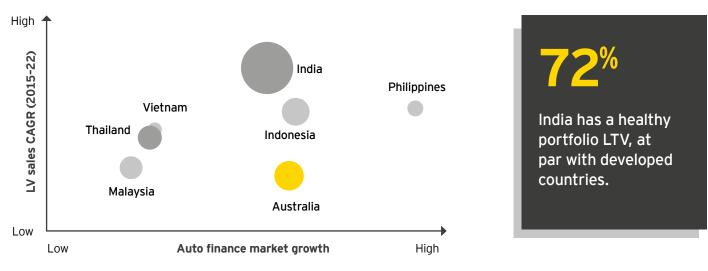
1

Auto finance market in India has gone through peaks and troughs, ...

The auto finance market is at the cusp of a high-growth period fuelled by economic growth, innovative products, improved credit collection processes and effective use of online channels. However, over the years, it has gone through several cycles of low-growth to high-intensity competition, to shrinkage, to stabilization and now at the cusp of rapid growth again.



These ups and downs of the auto and auto financing market have helped the market mature. It is currently a welldeveloped financing market with 74% finance penetration, and sub-1% NPAs. This puts it in a prime position to leverage the next cycle of consumerism and lending growth in the country. ... yet matured over time, making it one of the most developed auto finance markets in the Asian region.



Size of bubble indicates LV sales in 2015 and color denotes market maturity.

Auto finance market maturity description

1)	High	(2)	Moderate (3	Low
	These markets are characterized by strong presence of captives, operating through advanced financing and leasing products.		While strong finance penetration and considerable market share of captives characterize these markets, high potential to increase adoption of advanced financing and leasing products exists.	These markets have limited finance penetration, with automotive finance landscape primarily governed by local banks and NBFCs through standard product offerings.

The Asian market offers a good opportunity for lenders and captives to penetrate further and build high-growth portfolios.

Challenges

- Lack of credit history of first-time buyers
- Debt burdens relative to individual income are 30% higher as compared with the US
- Higher rate of loan defaults in some markets

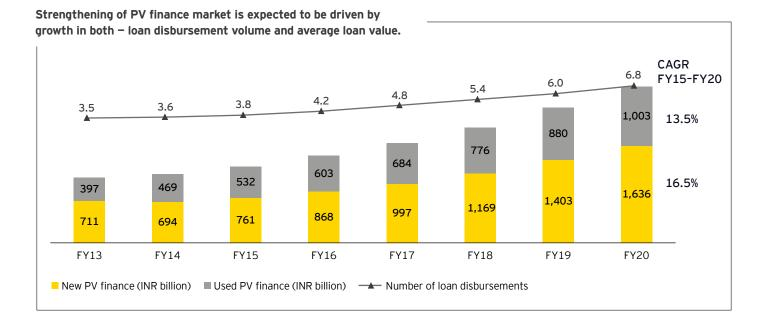
Opportunities

- Addition of 100 million people into middle class every year – a potential to add over a million additional new entry-level cars each year
- Current low auto finance penetration rates
- Regulations to avoid auto finance bubble minimum down payment rule

The Indian auto finance market is poised for a breakout again and provides an addressable opportunity of over INR2,600b by FY20.

The period from 2010 to 2015 has been one of mixed recovery. The period witnessed increased participation from NBFCs and captives, resulting in intensified competition and product innovation. While in 2007-09, OEMs were primarily focused on developing and leveraging relationships with financiers to penetrate rural markets, during 2010-15, focus moved to leveraging finance for strengthening market position while improving dealer control and profitability.

New PV finance market INR1,636b expected to grow 2.1 times **FY20** at approximately 16.5% NR761b



Promising future for the auto finance industry

The growth will be driven on the back of:

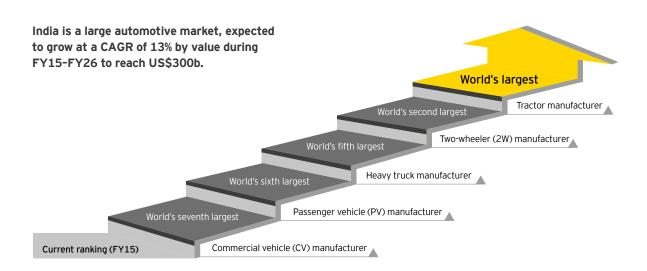




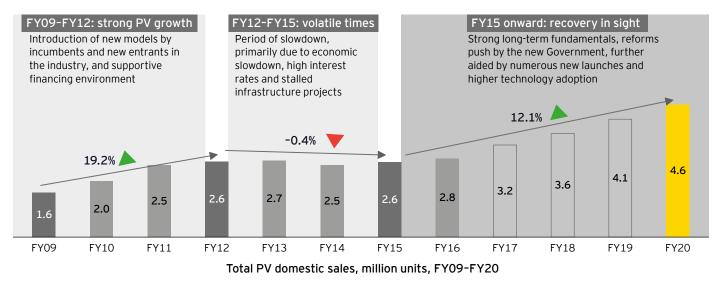




The growth is expected to be driven by the revival of the underlying automotive market, ...

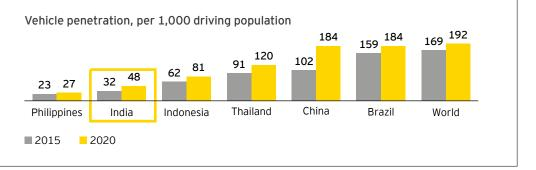


After facing stagnation in FY12-FY15, the country is witnessing signs of sustained recovery.



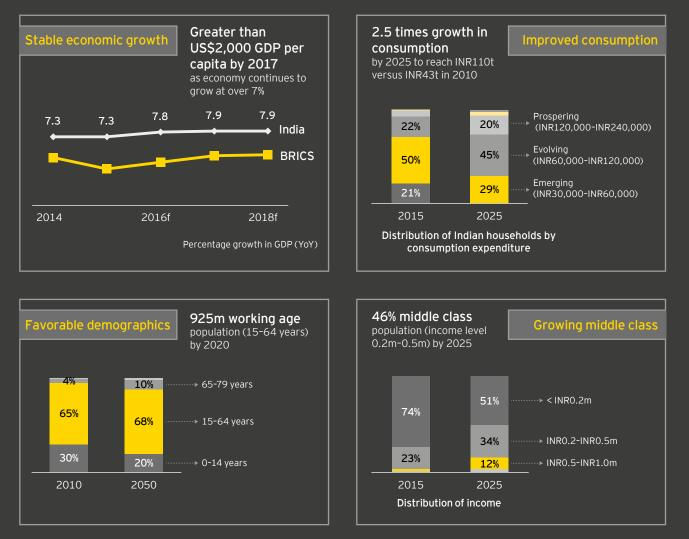
The country's growth potential is helped by the existence of large driving population, which is expected to aid growth in vehicle penetration.

By 2020, the country's vehicle penetration is expected to increase by 50% albeit against low base. With a population size expected to hit 1.4 billion in 2020, and large majority of the population belonging to the driving age, the country provides for one of the world's most attractive auto markets.



... the country's strong demographic, socioeconomic fundamentals ...

The long-term fundamentals for the market remain strong as the country evolves into the fastest-growing global economy. The country offers a strong growth potential to the industry, owing to its strong consumption, large youth population, and rise of the middle class and working population. Furthermore, favorable factors of production and a strong push by Government to improve manufacturing in the country are key enablers for OEMs looking to leverage local production to serve the country's and nearby markets.

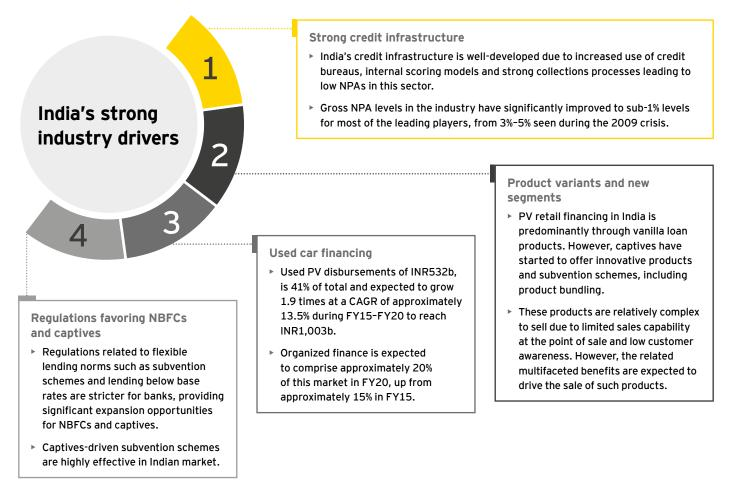


Source: Kotak Institutional Equities Research; United Nations; Department of Economic and Social Affairs, World Bank

Building a strategic and profitable auto finance portfolio in India | 7

... as well as well-developed industry fundamentals, such as credit infrastructure.

The country's strong fundamentals provide significant foundation to a market that is poised to more than double its current market size by FY20.





However, the challenge faced by auto financiers – portfolio profitability – still remains.

Historically, auto financing has been a low-profitability business, due to intense competition, restricted pricing power and high opex costs. While the cost of funds, especially for NBFCs has been going down, the ROAs continue to operate in the 1%-1.6% ranges.

average advances	Banks		NBFCs
Internal rate of return (IRR)	11.0%	NBFCs have higher lending rates on account of riskier profiles they lend to.	14.5%
rocessing fees and other income	0.2%	NBFCs charge higher processing fees, particularly in the used segment.	0.65%
Interest expense	6.0%	NBFCs rely on expensive market instruments, driving up cost of funds.	9.0%
Net interest margin	5.2%		6.15%
Operating cost	1.75%	NBFCs have higher opex, mainly on account of door-step collections and salesforce payouts.	2.3%
Dealer payout	0.95%		0.8%
Credit loss	0.5%	Riskier target segment of NBFCs lead to higher credit losses.	0.5%
Profit before tax	2.0%		2.25%
Тах	0.6%		0.65%
ROA	1.4%	Control on credit loss is very critical for a reasonable ROA of a NBFC.	1.6%

.....

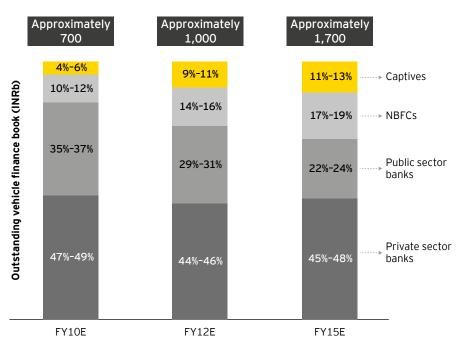
Emergence of captives New kids on the block

Captives have emerged as key contenders in the Indian automotive finance landscape



Finance penetration of foreign OEMs with captives has been higher than that of market, primarily driven by innovative campaigns.

While multiple financiers exist in the market, the top 10 players account for approximately 80% of the new PV financing market. Changing competition landscape in new PV finance



1

The top three **private sector banks** dominate the market due to their wide **customer base**, **competitive rates**, **customer service and crossselling** supported by aggressive marketing and wholesale financing tie-ups with dealers.



PSU banks have been losing market share, primarily due to relatively passive strategies in the face of increasing competition from NBFCs and captives, and tight credit environment. These banks predominantly compete on competitive pricing and low service costs.

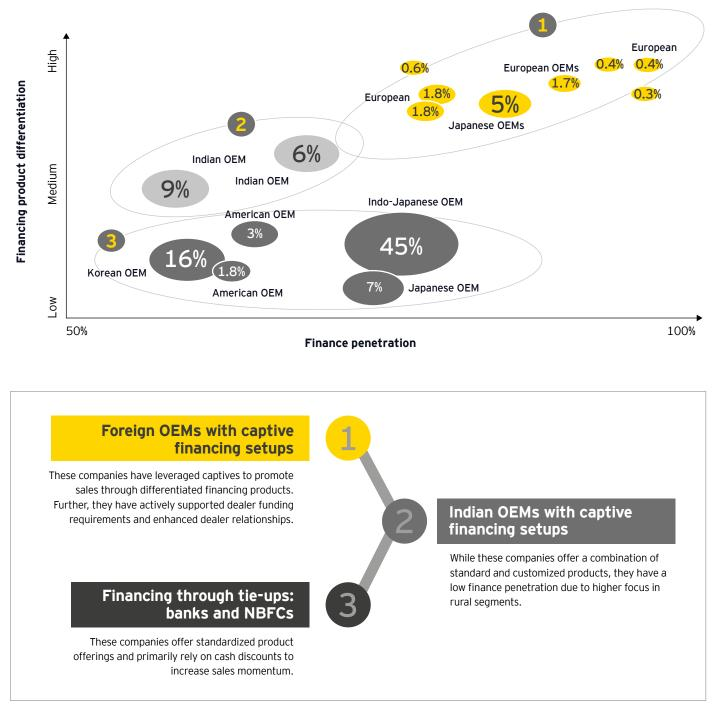


NBFCs and captives have primarily leveraged non-metro and rural customer base to increase market share. While NBFCs have focused on high-risk customers, captives have looked to offer subvention-linked innovative products.

Source: Company annual reports, India Ratings and Research reports, EY analysis

Most foreign OEMs have adopted the captive route to improve finance penetration.

The financing approach of OEMs in India exhibits three major strategic approaches as depicted in the chart below.

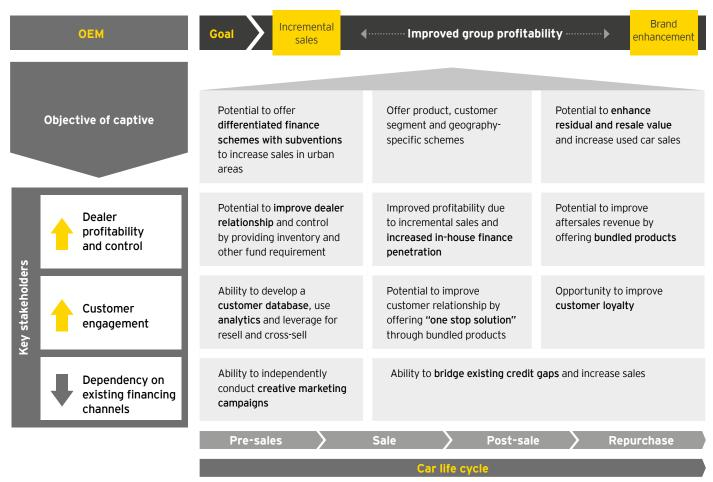


Source: Company annual reports, India Ratings and Research reports, EY analysis

Captives have been successful as they added value to the entire ecosystem – OEM, dealers and customers, ...

Captives are playing a pivotal role across the customer and vehicle life cycle with an overarching objective to drive profitability based on higher sales and brand enhancement. Over the year, captive finance units have been able to drive multiple agendas for OEMs, such as enabling growth in dealer profitability, improving customer engagement and reducing the dependence on other financing channels.

Captives' success in the retail market has been primarily driven by their potential to offer differentiated and innovative financing schemes with effective customization. Furthermore, captives provide lucrative dealer financing schemes with interest-free periods and subventions to aid inventory funding and drive dealer profitability.



Source: EY analysis

Building a strategic and profitable auto finance portfolio in India | 13

... particularly leveraging on subvention schemes, differentiated products and dealer engagement.

Differentiated products and subvention-based schemes have provided a strong opportunity for captives to garner market share, as they enhance the overall value proposition for the customer.

Approximately 95% market share, as their ease of availability and simple structure attracts majority of customers, while alternative financing products have had low popularity due to multiple challenges: of customers would consider buying a car higher than their budget, Complexity to sell due Customers' fear of Low customer to sales capability at the being duped awareness if attractive financing point of sale schemes are available. 8% Captives have also leveraged the dealer channel well to drive their growth of dealers believe Dealer networks and direct channels (through branch walk-ins) are critical to drive new PV sales. differentiated finance DSAs have lost importance except in select semi-urban and rural areas. products can lead to more than 10% increase in sales. However, the market is witnessing **Banks** NBFCs Captives a growing trend where OEMs with captives are able to provide 0%-5% 25%-30% alternative financing products including leasing, step-up or 40%-45% 15%-20% step-down, and bullet or balloon payments. These products have 85%-90% enabled captives to attract the premium customer segments and 55%-60% 40%-45% enhance overall customer value proposition. Meanwhile, banks are offering high ■ Dealer ■ DSA ■ Direct LTVs and longer loan repayment

Vanilla loans continue to dominate the Indian market landscape with approximately

tenures to customers, leveraging their large customer bases while also waiving processing or foreclosure fee in order to stay competitive in a market where regulations limit their ability to customize financing products.

Auto finance The way forward

While it's a high-growth market, the restricted profitability on the book, even during good credit cycles, is not driving enough banking and NBFC focus on this segment. In this section, we look at a few key drivers to the auto financing strategy, which can significantly enhance the portfolio profitability, even making it the most lucrative product on a retail financier's book.

Choose the right segments and target them with the right customer value propositions.

The Indian market is witnessing new segments emerge with rise in level of income across tiers and strata. The rise of consumerism and the onset of the digital age have fuelled the aspirations and requirements of the millenials, which the auto financiers need to gear up to meet. Hence it is critical for any financier to identify and target their segments and geographies well, and thereon build customized value propositions. Financiers would need new operating models to reach out to customers, establish credit worthiness and make the most of the opportunity. It must be noted that the customers today will benchmark us to their best e-commerce app and not the best bank.

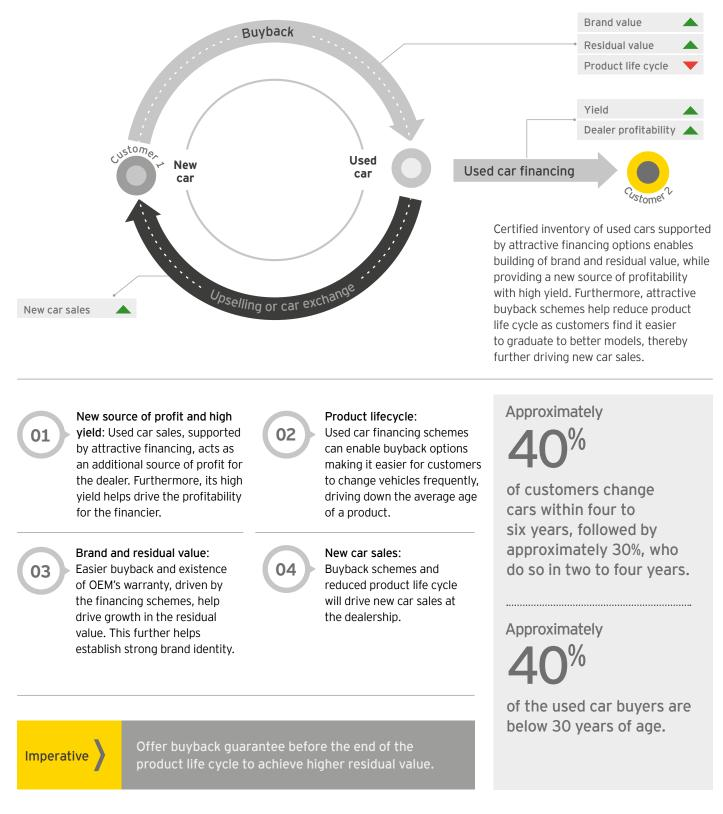
Rapid-growth segments	Segment characteristics	Segment's financing needs	A financier's value proposition
First-time buyers	Growth in youth population, favorable income and rising aspirations are fuelling rapid increase of first-time buyers.	Need for affordable financing options with high LTVs and a great customer experience	Engaging early in life cycle through affordable financing – subventions and high LTV schemes
Fleet and taxi segment	Fleet and taxi segment accounts for approximately 10% of the Indian PV sales. The emergence of high-growth taxi aggregator platforms is expected to further drive the segment's volume, as more drivers look to own cars to integrate with these platforms.	Need for affordable financing with high LTVs, longer tenures, flexible documentation and income surrogates	Repayment flexibility, bundled maintenance, high LTVs, long tenure schemes backed by risk-based pricing
Self- employed	A fast-growing segment which continues to be the key target for NBFCs, and generally facing the issue of unavailability of traditional income proofs, this segment is a driver of growth and profitability for NBFCs.	Fast turnarounds, need for financing options relying on surrogates for income and with ease of documentation	Bundled schemes backed by risk-based pricing and with used car, top-up or refinance options

70% of the compact car owners are under 35 years of age.

Opportunity to benefit from the increased disposable income of the semi-urban, rural and aggregator taxi segment



Leverage used car financing – to reduce product life cycle, drive new car sales, enhance brand value and improve yields.



Used car financing has multifaceted benefits for OEMs and dealers

Building a strategic and profitable auto finance portfolio in India | 17

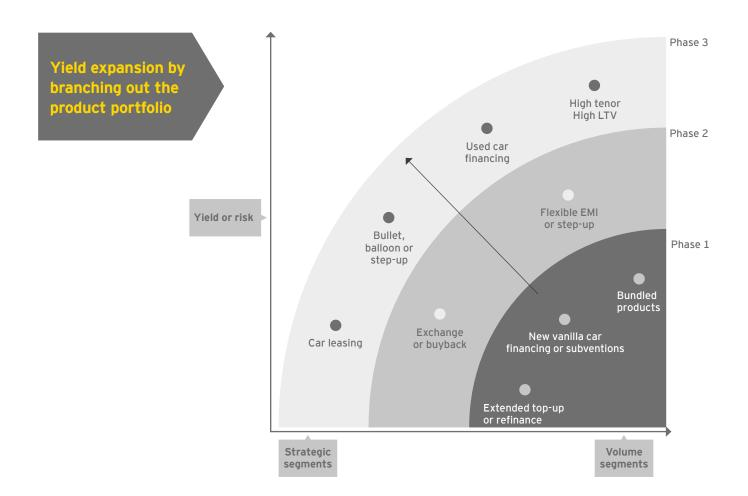
Refinance existing customers, cross-sell and bundle.

Auto finance can provide a base of asset-tested customers who can be cross-sold a multitude of financial products. The options include:

- 1 Refinancing of existing auto loans Higher risk auto finance product variants such as high tenor, high LTV, balloon, interest only and step-up
 - Bundling of automotive accessories, services warranties and insurance
 - Unsecured loans based upon repayment performance on existing loan

2.5

ROA of a leading NBFC, that started out as auto finance captive and was able to diversify into unsecured lending and other adjacent business lines, using the captive asset-tested customer base.



Innovate dealer financing to drive retail volumes by leveraging the wholesale-retail linkage.

Dealers are a key part of the auto finance value chain and one of the most important levers that drive growth by helping them overcome their financial challenges. Dealers' financial needs are focused around multiple aspects such as capex to expand business, working capital to sustain operations and inventory funding. Lenders need to play a significant role in ensuring support to dealers by providing flexibility in their offerings



Captives help drive dealer profitability

Driving incremental sales ...

... through captives' customized products enables cross and up selling of the products. Attractive financing also helps with the sales of slow moving model inventory.

Furthermore, captives' product bundling can drive dealers to secure additional revenues through participation in aftermarket.

The lenders are well-positioned to develop and maintain an exhaustive customer database, enabling dealers in lead generation.

Driving down dealer costs, while providing business support

Captives' inventory funding schemes, backed by flexibilities such as credit-free periods, staggered payments and case-specific relaxation of penal interest charges help drive down dealer costs, especially against cyclical demand.

Furthermore, captives provide capex support through term loans, while also financing current assets including part purchases, receivables etc. through working capital limit.

50%

of dealer profitability comes from servicing and accessories, followed by insurance, new car sales and then finance commission.



Imperative

Cost

Inventory funding is over 70% of a typical dealer's funding requirement, making it the focal point of

Explore leasing; it offers a high potential market for captives.

While leasing companies have been present in India for a couple of decades, market has remained limited owing to both supply-side limitations and demand dynamics. The leasing market has been largely dominated by Indian subsidiaries of global leasing companies, with Indian leasing companies and captives gaining market share in recent years.

Captives can leverage the existing OEM-dealer relationships to offer a better value proposition, better service quality and, importantly, manage the residual value risk better thus leading to a gain in market share. Leasing is prevalent in car price segments of more than INR500,000 in mid-size, UV and luxury car segment. While the total cars under leasing are at approximately 70,000, the current leasing penetration of corporate sales is minimal at approximately 10%.

INR126b

Potential leasing opportunity from the corporate segment assuming leasing penetration reaches at par with international markets

Competitive positioning

Indian captives primarily cater to individual customers of luxury and premium vehicles. This segment is mostly ignored by other leasing companies owing to high risk perception of customers. Furthermore, there is a need for high sales and education efforts to drive the segment.

An attractive segment but will take time to realize benefits

Individual customers

Majority of leasing companies in India focus on the corporate segment, due to low-risk customers, existing product awareness and tax benefits to customers. While being the most attractive, high intensity of competition exists in the segment.

Can be an immediate focus segment – leverage existing corporate relationships

Corporates

Key drivers for auto leasing in India

Growing passenger vehicle market with widening product portfolio, increasing sales of luxury cars and geographic penetration

1

2

Increased disposable income and aspirations, leading to increased vehicle replacement trends

3

High-end vehicles

Corporates increasingly looking for better expense management, helped by tax leverage; impending arrival of GST regulations Increasing awareness of tax benefits in corporate employees, opening up new customer segments owing to entry of cab aggregators into leasing business to grow fleet sales

INR1m

Average leasing ticket size as compared with average PV loan disbursement of INR380,000 **10%–15%** Projected growth in PV leasing till FY20

10%-15%

Net benefit to customers of lease over loans and expected to increase post GST implementation

Deploy templatized and micro market model-based application scorecards to drive risk-based pricing.

There are multiple challenges in credit underwriting process, which if addressed well, can drive significant value creation for a captive's customers. Customers are faced with a need to undertake multiple dealer visits for provision of documents and experience delay in car purchase due to high turnaround time. There is a strong need to improve TATs through instant decisioning. The financiers also need to accommodate the lack of documented income especially for self-employed customer segments and monitor regional variations in credit behavior, building the same back into the profiling and pricing framework.

Templatized underwriting process and "expert judgment" scorecards

The captives should enable template-driven underwriting through expert judgment-based scorecards that classify customers into score bands, which can then define the loan amount multiples, LTVs, documentation and pricing.

Why is it needed?

- **1** Templatization enables better TATs and customer experience.
- 2 Bureau credit score in India is not as predictive as global scoring models.
- **3** There is of documented income especially in cass of self-employed customer segments.

Micro market attractiveness models

The lenders can try and develop a micro market attractiveness index using demographic, socioeconomic, catchment and portfolio performance data.

Why is it needed?

2

- 1 These models are critical to account for the regional variances in consumer credit behaviour in India.
 - They can help leverage portfolio performance and other MM data to underwrite risk appropriately.

Risk-based pricing

Interest rate – one of the most critical success criteria for a auto finance lender – can be easily determined through riskbased pricing, facilitating better overall portfolio profitability.

Why is it needed?

- More good customers can be sourced by offering lower pricing.
- Appropriate risk pricing can help retain the "notso-good" customers.

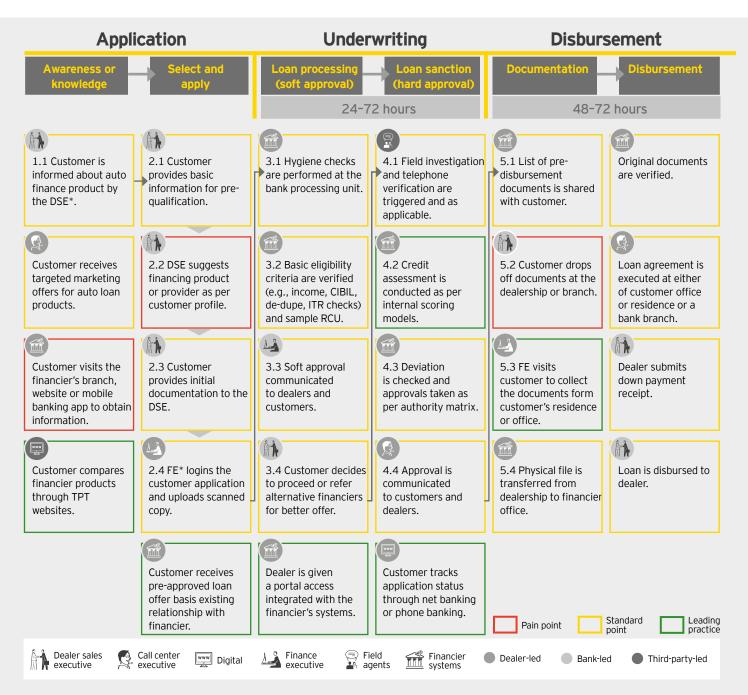
2

Create a best-in-class customer experience by enabling instant approvals.

Auto finance is central to the car buying process and, with automakers' heightened focus on minimizing the time spend in the car buying process, the need for an efficient and hassle-free auto finance approval becomes pertinent. Since the approval and disbursal process is core to the auto finance value chain, getting it right can ensure that the customer is delighted and becomes a long-term customer.

Financiers need to focus on leveraging digital and analytical tools to reduce the complexity of loan approval and documentation. The market leaders today have attained that position by providing 30-minute approvals at the dealer shop.





Keep funding costs under control through a mix of short- and long-term funds, and parent guarantees.

While leveraging a right mix of short-term and long-term funds to drive down the costs of funding, the lenders also need to strategically leverage their parent's credit ratings and support to gain access to cheaper funds.

Sources of funds

Include CPs and NCDs by driving toward profitability in the first two years. Alternatively, depending on pricing and availability, ICLs and rupee-denominated bonds can also be considered.

Initial focus on dealer financing can help ensure that short-term borrowings and CPs are able to meet the requirements, keeping cost of funds low.

Parent support

Letter of comfort, corporate guarantee from global parent can improve credit rating and has a positive impact on borrowing costs.

Parent support compensates for lack of track records and can help save close to 50-100 bps.

Asset liability management (ALM)

Approximately 20%-50% of outstanding book is typically shortterm in nature. Most entities have an ALM mismatch in the initial years; diverse funding sources available in the later years reduce the ALM mismatch.

Lenders need strong ALM to mitigate liquidity and interest rate risk in the initial years, especially through CPs.

Rating and security

Issuing NCDs requires a minimum credit rating of "A2" and issuing CPs requires a credit rating of "A3." Furthermore, all NCDs, including short-term NCDs, should be fully secured.

CPs and NCDs require captives to enter into credit rating exercise early in their life cycle to reduce the cost of borrowing. Audited financial statements are required for borrowing from these instruments.

Cost of funds

While the equity component varies, the cost of funds ranges between 8.5%-11% for majority of finance companies.

Base rate of foreign banks is lower than private sector banks by 0.5%-0.75%. CPs and NCDs are cheaper by close to 0.5%-0.75% than short-term and long-term bank borrowing respectively.



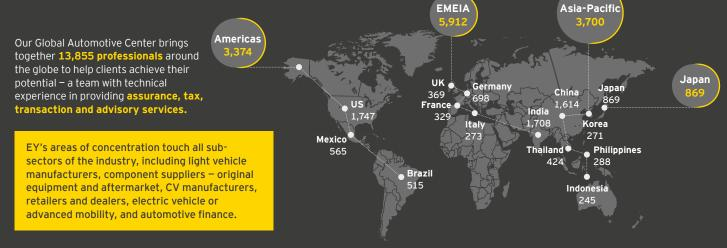
Auto financing ROA can touch close to 3% with some or all of these initiatives.

The historically low-ROA auto financing business can drive upto 2.9% ROA with the help of several peripheral revenue and cost drivers, making it a highly risk-free yet profitable and therefore attractive business line in a retail portfolio.

Percentage of average advances	NBFC conventional		NBFC transformed
IRR	14.5%	Increased share of used car, rural and taxi segment, refinance and top-up loans	15.4%
Processing fees and other income	0.65%	Through bundled product offerings	0.8%
Interest expense	9.0%	Optimal funding strategy	8.8%
Net interest margin	6.15%		7.4%
Operating cost	2.3%	Reduced sales support cost through digital, enhanced productivity through Trade advance, enhanced scale through refinance or top-up	2.0%
Dealer payout	0.8%	Increased direct sales through cross-sell and digital	0.6%
Credit loss	0.8%	Enhanced application scorecards, predictive analytics and larger share of cross-sell	0.65%
Profit before tax	2.25%		4.15%
Tax	0.68%		1.25%
ROA	1.6%	Fully leveraging the improvement initiatives can significantly enhance the ROA	2.9%
		panks look at auto financing as an anchor product on their p hips, than just a customer offering to tick the boxes.	ortfolios and

ALM	Asset liability management	I MIS	Management information system
BRICS	Brazil, Russia, India, China and South Africa	MM	Management information system
CAGR	Compound annual growth rate	NBFC	Nonbanking financial company
CIBIL	Credit Information Bureau (India) Limited	NCDs	Nonconvertible debenture
СР	Commercial paper	NPA	Nonperforming asset
C۷	Commercial vehicle	і ОЕМ	Original equipment manufacturer
DSA	Direct sales agent	PSB	Public sector bank
FPI	Foreign portfolio investment	PSU	Public sector unit
GDP	Gross domestic product	PV	Passenger vehicle
GST	Goods and services tax	SIAM	Society of Indian Automobile Manufacturers
HNIs	High-net worth individual	SMS	Short message service
ICL	Image cash letter	SUV	Sports utility vehicle
IVR	Interactive voice response	TAT	Turnaround time
KPI	Key performance indicator	ίυν	Utility vehicle
LTV	Loan-to-value	YoY	Year-over-year

How EY can help



How EY can help you in automotive?

How EY can help you in automotive?							
Strong global network		In-depth regional experience		Change management experience in diverse environments			
What we deliver							
Advisory	Tax		Transaction Advisor Services (TAS)	y	Assurance		
 Performance Improvement Risk Technology Retail Advisory Dealer Operations Dealer Risk Management Dealer Performance Financial Advisory People and Organizational Change Dealer System, Process Integration Mobility Strategy 	 > Business Tax Services > Global Compliance and Reporting > Human Capital > Indirect Tax > International Tax Services > Law > Transaction tax 		 Capital Transformation Transaction Support Transaction Tax 		 Accounting Compliance and Reporting Climate Change and Sustainability Services External Audit Services Financial Accounting Advisory Services Fraud Investigation and Dispute Services 		
What we deliver							
Higher margin		Higher customer loyalty			Sustainable results		

EY contacts



Randall J. Miller EY Global Automotive and Transportation Leader +1 313 628 8642 randall.miller@ey.com



Rakesh Batra Partner and India Automotive Sector Leader, Ernst and Young LLP +91 124 671 4532 rakesh.batra@in.ey.com



Jens Diehlmann EY Global Automotive Finance Leader +49 6196 996 24797 jens.diehlmann@de.ey.com



Fali J Hodiwalla Partner, Financial Services Advisory Ernst and Young LLP +91 98201 39302 fali.hodiwalla@in.ey.com



Regan Grant EY Global Automotive and Transportation Marketing Leader +1 313 628 8974 regan.grant@ey.com



Som Kapoor India Automotive Retail Leader Ernst and Young LLP +91 98100 24855 som.kapoor@in.ey.com

Acknowledgements

Special thanks to Abhinav Chauhan, Abhishek Gupta and Vivek Sapre for the analysis and compilation of this study.

EY | Assurance | Tax | Transactions | Advisory

About EY

EY is a global leader in assurance, tax, transaction and advisory services. The insights and quality services we deliver help build trust and confidence in the capital markets and in economies the world over. We develop outstanding leaders who team to deliver on our promises to all of our stakeholders. In so doing, we play a critical role in building a better working world for our people, for our clients and for our communities.

EY refers to the global organization, and may refer to one or more, of the member firms of Ernst & Young Global Limited, each of which is a separate legal entity. Ernst & Young Global Limited, a UK company limited by guarantee, does not provide services to clients. For more information about our organization, please visit ey.com.

© 2016 EYGM Limited. All Rights Reserved.

EYG no.

BMC Agency GA 0000_07732 ED None



This material has been prepared for general informational purposes only and is not intended to be relied upon as accounting, tax or other professional advice. Please refer to your advisors for specific advice.

ey.com/automotive